

ternational Advanced Research Journal in Science, Engineering and Technology

ISO 3297:2007 Certified

Vol. 4, Issue 3, March 2017

Smart Class & Monitoring System

Rishi Pratap Singh¹, Rakesh Kumar Yadav², Ravi Kumar³, Tarique Ali⁴, Ziaul Haq⁵, Mohd. Asim⁶

IMS Engineering College, Electrical and Electronic Department, Ghaziabad, U.P. 1,2,3,4,5,6

Abstract: In today's digital world, technology is very advanced and we prefer things to be done automatically without any human efforts. With the increase in standard of living, there is a sense of urgency for developing circuits that would ease the complexity of life. In this paper, a smart class monitoring system is made that makes use of RFID technology to mark attendance of employees and also serves the purpose of bidirectional visitor counter with room light controller. RFID or radio frequency identification is a method in which electromagnetic waves are used for transmitting data for the purpose of identifying tags attached to objects. The ability of the system to uniquely identifying each person based on their RFID tag type of ID card makes the process easier, faster and secure as compared to conventional method. The idea is to come up with a cost effective setup that can be used installed at workplaces. In order to have more capacity and less power dissipation, a more advanced microcontroller i.e. ARM7 LPC2148 is considered.

Index Terms: DC motor, LCD, sensor, RFID (radio frequency identification), RFID reader and tag, ARM7 LPC2148, student's attendance.

I. INTRODUCTION

Access control and monitoring system has become a By the help of both RFID and bidirectional counter the technology which can be incorporated to maintain automated or we can say in one word 'SMART'. attendance record of employees and overcome security threats within an institute.

There were two conventional methods for taking attendance, i.e. by calling out students' name or by taking RFID or Radio Frequency Identification is a method in their signature on paper. These strategies were however time consuming, stressful and laborious because the valuable lecture time that could otherwise have been used for lectures is dedicated to student attendance taking. In addition to this, traditional methods were also prone to manual errors. Overall, the major problems are-

- Payment of an extra attention
- Disturbance to both lecturer and students
- Possibility to misplace the attendance sheets
- Difficulty of analyzing
- Proxy attendance
- Lecture time wasted in attendance taking
- Difficulty to collect attendance from a large number of students.

This led to the need of a more reliable and precise method. By using RFID technology, it is easier and faster to detect employees handling and manage access control.

Bidirectional Visitor Counter with Automatic Room Light and fan Controller is a reliable Circuit that takes over the when somebody enters into the room then the Counter is switched off until all the persons in the room go out. incremented by one value and the light in the room will automatically switched ON and when any one leaves the room then the counter is decremented by one value and the light will be only switched OFF until all the persons in the The system technical specifications consist of two main room go out. The total number of persons inside the room categoriesis also displayed on the LCD displays.

popular topic in research field. This paper provides data of visitor or person is store and displayed on the knowledge on radio frequency identification (RFID) LCD. Through which this project becomes fully

II. REVIEW OF RFID TECHNOLOGY

which electromagnetic waves are used for transmitting data for the purpose of identifying tags attached to objects. It is an automatic identification technology which uses radio frequency electromagnetic fields to identify objects carrying tags when they come close to a reader.

It is one family member in the family of Automatic Identification and Data capture technologies and is a fast and reliable means of identifying just about any object. The acronym RFID refers to small electronic devices that consist of a small chip and an antenna. The chip typically is capable of carrying 2,000 bytes of data or less.

III. AUTOMATION

Automatic room light and fan controller with bidirectional visitor counter is a reliable circuit that takes over the task of controlling the room lights as well us counting number of persons/visitors in the room very accurately when somebody enters into the room then the counter is incremented by one and the light in the room will be task of controlling the room lights as well us counting switched on and when any one leaves the room then the number of person's visitors in the room very accurately counter is decremented by one the light will be only

IV. SYSTEM OVERVIEW

Hardware specifications and Software specifications as listed below:

ternational Advanced Research Journal in Science, Engineering and Technology

ISO 3297:2007 Certified

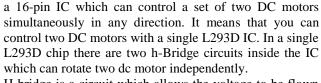
Vol. 4, Issue 3, March 2017

Hardware Specifications i. RFID reader and tag-

The RFID reader sends a pulse of radio waves to the tags and listens for its response. The RFID tag is primarily a kind of a memory device that can transmits its contents when being scanned by the reader.



RFID READER



H-bridge is a circuit which allows the voltage to be flown in either direction and is ideal for driving a DC motor.



ii. LPC2148 microcontroller-

RFID CARD


0001022545 015,39505

Microcontroller used here is ARM7-LPC2148. The v. IR Sensor (Infrared Sensor): controller is responsible for detection and making decisions for the connected devices. LPC2148 is the widely used IC from ARM-7 family. It has two general purpose I/O ports each of 32-bit. It is the major part of the system which controls all the operation of the circuit such as LCD interfacing, receiving RFID data. It also decides the messages to be displayed on the LCD along with the time duration for which they should be displayed on the LCD.



iii. LCD-

A liquid-crystal display (LCD) is a flat-panel display or other electronic visual display that uses the lightmodulating properties of liquid crystals. A 2x16 LCD has 2 rows and 16 columns and it can display a maximum of 32 characters. In this LCD each character is displayed in 5x7 pixel matrix.



iv. L293D (motor driver IC)-

L293D is a typical Motor driver IC which allows DC motor to drive on either direction. It converts direct current electrical power into mechanical power. L293D is

IR sensors are used to produce IR waves. It consist of IR Transmitter and IR receiver. IR sensor works on infrared waves, the module comprises of one IR led (Transmitter) and one photodiode (Receiver). This module provides a HIGH (+5V) signal when a voltage greater than reference voltage is generated and a LOW (0V) signal when it is lower than reference voltage. These module also have an onboard LED which glows off object is detected.



vi. DC Motor-

A DC motor is any of a class of rotary electrical machines that converts direct current electrical power into mechanical power. The most common types rely on the forces produced by magnetic fields. Nearly all types of DC have some internal mechanism, either electromechanical or electronic; to periodically change the direction of current flow in part of the motor. DC motors are widely used in control applications like robotics, tape drives, machines and many more.



ternational Advanced Research Journal in Science, Engineering and Technology

ISO 3297:2007 Certified

Vol. 4, Issue 3, March 2017

Software Specifications

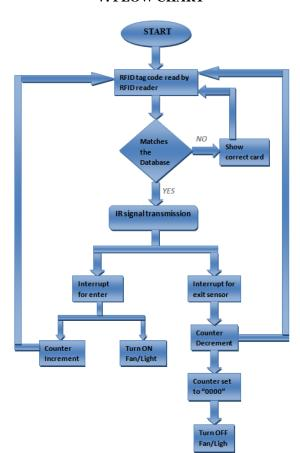
The program is written in 'C' language and compiled using Keil µVision4 compiler. This is an Integrated Development Environment which is used for writing code for the LPC2148 microcontroller and compiling it. Several C files are created for the project using this compiler.

Flash magic programmer is used to burn the hex file d) PC interfacing using Hercules setup and ARM generated by the keil software onto the ARM processor. The com port to which write is to be done is selected. e) Display of data match with RFID card. Baud rate is set to a value of 9600. Interface is kept as ISP. The oscillator frequency is kept to 12 MHz. The hex file is • selected. Verify and programming verifies if the hex file is in proper form and then uploads it to ARM after erasing the flash.

Proteus is used for simulation of hardware. It is mainly popular because of availability of almost microcontrollers in it.

Hercules Setup utility is useful serial port terminal (RS-485 or RS-232 terminal), UDP/IP terminal and TCP/IP Client Server terminal. It was created for HW group internal use only, but today it's includes many functions in one utility and it's Freeware! With our . devices (Serial/Ethernet Converter, 232/Ethernet Buffer or I/O Controller) it can be used for the UDP Configure.

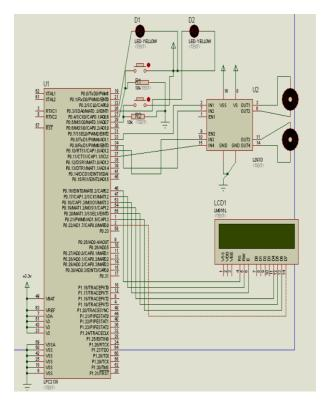
V. FLOW CHART



VI. WORKING & RESULT

The overall project overview comprises of following parts-

- a) RFID based attendance system
- b) Automatic room fan and light system using de motors and LEDs.
- c) Visitors counter system using IR sensor.
- programming
- When tag is interacted with RFID reader, 12 characters from the tag are sent to the controller via serial communication. Before this, controller is loaded with the program that contains data of students. When we provide power supply to the circuit, the circuit switches on and "SMART CLASS AND MONITORING SYSTEM" is displayed on the LCD.
- When 12 characters are transferred to controller, the controller matches the characters with the saved characters. If the characters are matched with saved characters, "WELCOME" with student name and id is displayed on the LCD, otherwise "SHOW CORRECT CARD" is displayed.
- The data is transferred onto the computer via serial communication through RS-232. The data is displayed on a hyper terminal "HERCULES" on the computer.
- Now the sensors attached with door are on and if that student enters in the room, Visitor Count increase by one and lights and fans in room automatically ON.
- Same procedure if apply for exit.
- When Visitor Count become 0000(zero), the fans and lights are automatically OFF.



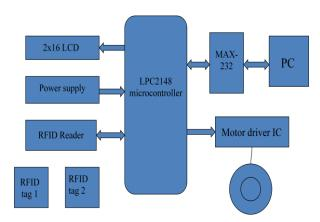
IARJSET

nternational Advanced Research Journal in Science, Engineering and Technology

ISO 3297:2007 Certified

Vol. 4, Issue 3, March 2017

BLOCK DIAGRAM



VII. CONCLUSION

This project deals with the usage of the energy in this competitive world of electricity. This project is efficient enough to let someone know about the accuracy of the person entered and have taken the exit from the room.

A novel architecture for an economic bidirectional Visitor Counter and room lighter and fan controller is proposed and implemented in this paper. It gives basic idea of how to control the bidirectional visitor counter and room light counter using ARM7. The cost of this technology is very economical. This low cost system is designed to improve the living standard and complexity of visitors counting.

For future work, some recommendation can be made like, addition of cameras through with not only counting but also the image can be stored precisely. Wireless connectivity can be added to system, by controlling the Wi-Fi modules.

ACKNOWLEDGMENT

The authors would like to sincerely thank **Dr.** (**Prof.**) **Rishi Asthana**, HOD, Electrical and Electronics department and our mentor **Ms. Anuja Shaktawat**, Assistant Professor, Electrical and Electronics department, IMS Engineering College for their valuable support and help in this research.

REFERENCES

- RFID Journal. (2003). Gillette Confirms RFID Purchase. RFID Journal. Available at: http://www.rfidjournal.com/article/article view/258/1/1/.
- [2] Juels, A., Weis, S.A. (2005). Authenticating Pervasive Devices with Human Protocols. Advances in Cryptology – Crypto '05. Lecture Notes in Computer Science. Volume 3621. pp 293-308.
- [3] L. Srivastava, RFID: Technology, Applications and Policy Implications, Presentation, International Telecommunication Union, Kenya, (2005).
- [4] L. Sandip, "RFID Sourcebook", IBM Press, USA, (2005) ISBN: 0-13-185137-3.
- [5] E. Zeisel & R. Sabella, "RFID+", Exam Cram, (2006), ISBN: 0-7897, 3504-0
- [6] US. Department of Homeland Security, "Additional Guidence and Security Controls are needed over Systems using RFID and DHS", Department of Homeland Security (Office of Inspector General),

- (2006), OIG-06-53. [4] US. Department of Homeland Security, "Enhanced Security Controls needed for US-Visit's System using RFID Technology", Department of Homeland Security (Office of Inspector General), (2006), OIG-06-39.
- [7] Electronics devices & circuit by BOLYESTAD.
- [8] Bai Y. and Ku Y. (2008). Automatic Room Light Intensity Detection and Control using a Microprocessor and Light Sensors, IEEE International Symposium on Consumer Electronics 54: 1173-1176.
- [9] LiD., Bai Y., Wang and Li H.(2011). Design of intelligent lighting control system, IEEE International Conference on Robotics & Control System, 134-137,Xi'an.
- [10] Joon Heo et al, "Design and Implementation of Control Mechanism for Standby Power Reduction," IEEE Trans. on Consumer Electronics, vol.53, no.1, pp.179-185, Feb. 2008.
- [11] Chia-Hung Len, Ying-Wen Bai, and Ming-Bo Lin, "Remote-Controllable Power Outlet System for Home Power Management," IEEE Trans. on Consumer Electronics , vol.53, No.4, pp.1634-1641, Nov. 2007.
- [12] International Organization for Standardization (ISO). (2003). Identification cards -- Contactless integrated circuit(s) cards -- Vicinity cards. ISO/IEC 14443.